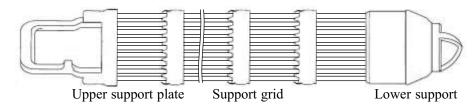
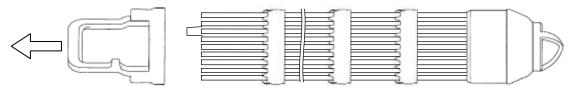
Overview of fuel assembly decontamination procedures

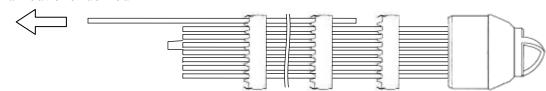
①Fuel assembly laid on its side



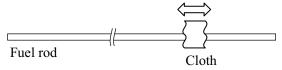
2 Remove upper support plate



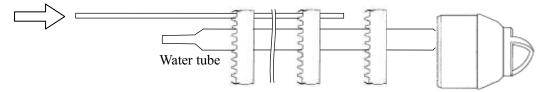
3 Pull out one fuel rod



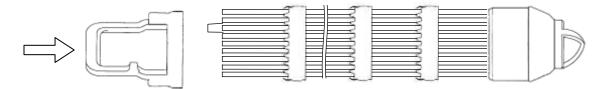
4 Decontaminate fuel rod surface (wipe with cloth)



⑤Insert the fuel rods one by one into new support grid and lower support plate



- \bigcirc Repeat steps \bigcirc \bigcirc \bigcirc for all fuel rods
- 7 Install new upper support plate



®Assembly completed

